
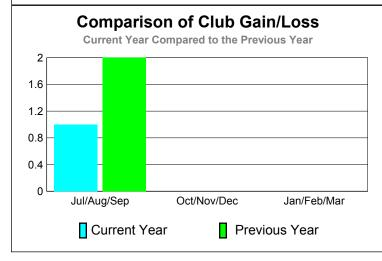
### 2010-2011 GMT Reports for District (or Undistricted) District A 9




		<u>Club</u> <b>201</b>		<u>Clubs</u> 2009-2010	
Month	New Club Goal	Actual New <u>Clubs</u>	Actual Dropped <u>Clubs</u>	Gain/ Loss of <u>Clubs</u>	Gain/ Loss of <u>Clubs</u>
Jul/Aug/Sep	1	1	0	1	2
Oct/Nov/Dec	0	0	0	0	0
Jan/Feb/Mar	0	0	0	0	0
Totals	1	1	0	1	2

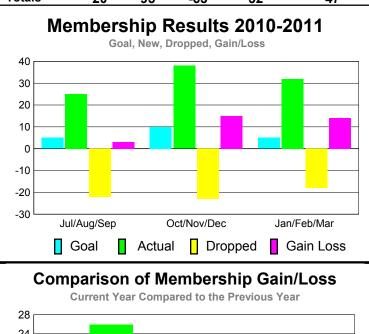
### Club Results 2010-2011 Goal, New, Dropped, Gain/Loss 0.8 0.6 0.4 0.2 Jul/Aug/Sep Oct/Nov/Dec Jan/Feb/Mar Goal Actual Dropped Gain Loss

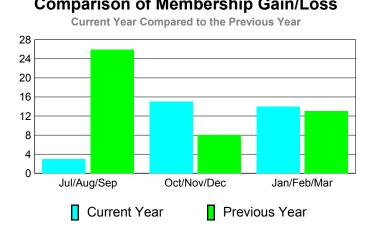


## YTD Status Quo Clubs 2010-2011



<u>MEMBERSHIP</u>								
	<u>N</u>	<u> Member</u>	<u>Membership</u>					
		201	2009-2010					
	Net	Actual	Actual	Gain/	Gain/			
	Memb	New	Dropped	Loss of	Loss of			
Month	<u>Goal</u>	<u>Memb</u>	<u>Memb</u>	<u>Memb</u>	<u>Memb</u>			
Jul/Aug/Sep	5	25	-22	3	26			
Oct/Nov/Dec	10	38	-23	15	8			
Jan/Feb/Mar	5	32	-18	14	13			
Totals	20	95	-63	32	47			





# **Gender Comparison 2010-2011**

